




INTERIOR TEXTURE PAINTS

WALL FINISH PROFESSIONALS

TAIWAN . MALAYSIA . THAILAND



BRICK & STONE VENEER • TEXTURED PAINTS • KASTPANEL • ECES • TEXTURE COATING • PEBBLE STONE COATING



suzuka.com.my

o f suzuka.group | Hotline : +6012 - 260 3026

* Photos of the products shown in this catalogue may vary in color due to lighting condition & printing. We suggest you examine actual product samples before ordering.



SATIN-E01-2102












The Strato® Satin collection highlights an array of soft-hued silky colours, creating a creamy and pearly finish for a sophisticated and refined look. Pick from a range of light to dark pastel tones to match any kind of environment, whether it's a bedroom, café, or office space.





"Soft-hued Silky Colours"

All color shown are as close to the actual SUZUKA® Strato® Satin colors as modern printing techniques permit, nonetheless, there are still color/tone differences.

We highly recommend seeing actual samples before ordering.

IMPORTANT NOTE


















ASH BLONDE





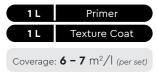
STS-507











* Piccolo tool is sold separately

PRODUCT FEATURES



CH₂0 PB







Easy Application & DIY Friendly





Applicable

on Ceiling

Strate:

SATIN



Finish

Easy to

Touch Up

Piccolo Tool*

PICCOLO

APPLICATION TECHNIQUE

Preparation: - Cover the edges of surface that won't be painted by masking it with tape, paper or plastic. - Clean up the wall surface to ensure it is free from dirt and dust.



Roll a layer of primer on the entire surface.



First, scrape texture coat evenly on the entire surface.





Sand surface with sandpaper (600 grit) to ensure a smooth surface.



Next, use a piccolo tool to create swirl texture effects by moving with random circular motion.







Sandpaper (600 grit)





Piccolo Tool